### Black Tie

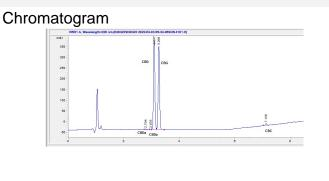
## Sample 214-030322-158

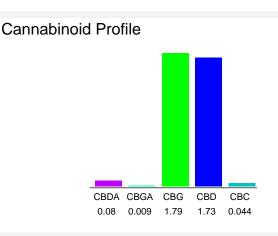
#### 300mg Full Spectrum Tincture

Sample Submitted: 03-03-2022; Report Date: 03-05-2022 Sample Density: 940 mg/ml; Sample Unit Size: 28.40 g

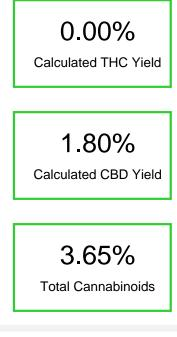
# CBD + CBG Tincture (500mg each)

Tincture





#### Cannabinoid Profile by HPLC



Cannabinoid	% wt	mg/ml	mg/unit
CBDA	0.08	0.752	22.72
CBGA	0.009	0.0846	2.556
CBG	1.79	16.83	508.36
CBD	1.73	16.26	491.32
CBC	0.044	0.4136	12.5
Total Cannabinoids	3.65	34.3	1037.5
Calculated THC Yield	0.00	0.00	0.00
Calculated CBD Yield	1.80	16.92	511.25
Calculated Maximum THC Yield = THC + 0.877 * THCA Calculated Maximum CBD Yield = CBD + 0.877 * CBDA			

Marin Analytics, LLC 250 Bel Marin Keys Blvd, Suite D4 Novato, CA 94949

415-936-6477 / sarabiancalana1@gmail.com

Sara Biancalan

Chief Scientist

This sample has been tested by Marin Analytics, LLC using valid testing methodologies and a quality system. Values reported relate only to the sample tested. Marin Analytics, LLC makes no claims as to the efficacy, safety or other risks associated with any detected or non-detected levels of any compounds reported herein. This Certificate shall not be reproduced except in full, without the written approval of Marin Analytics, LLC.